

2019-20 CENSUS OF WORKFORCES THAT INTERSECT WTH FAMILY VIOLENCE

ŤŤŤ

Broader workforce summary results report for:

Housing and Homelessness

Notes for interpreting results presented in this report

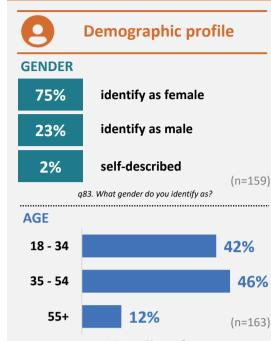
This report presents a summary of the 2019-20 Census findings for respondents who indicated that they held a role within Housing and Homelessness (n=178), in the broader workforce that intersects with family violence in Victoria. The broader workforce is defined as those who are sometimes in contact with victim survivors or perpetrators of family violence and are required to deal with the impacts of family violence, despite this not being a significant focus of their role.

Results have been suppressed where the number of respondents is fewer than 10, and caution should be applied when interpreting results where the number of respondents is low. Care should also be taken with extrapolating results to the population. Results presented as percentages throughout the report may not add up to 100% (particularly where displayed in chart form) due to rounding, or where participants were able to select more than one response.

Although the survey was an attempted census of all people in the broader workforce, to aid the interpretation of results, the researchers have treated the survey responses as though they have been obtained from a random sample of the workforce. Accordingly, the data presented in this document can be interpreted as having up to a +/- 10% margin of error at the 95% level of statistical confidence.

Housing and Homelessness

Summary results



a77. How old are vou?

YEARS OF EXPERIENCE IN **CURRENT ROLE**



a79. How many years experience do you have working in your current role?

TOTAL ANNUAL INCOME

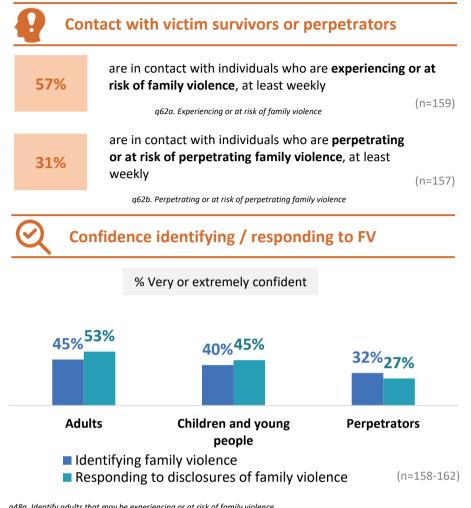


q78. What is your total annual (individual) income (before tax)?

EDUCATION COMPLETED

9%	Year 11 or below	
24%	Year 12	
19%	Certificate I-IV	
34%	Diploma or Advanced Diploma	
48%	Bachelor's Degree	
6%	Graduate Diploma / Certificate	
19%	Postgraduate Degree	
1%	PhD (n=160)	

q81. Which of the following have you completed? (Multiple Response) Although respondents could select multiple options, the results suggest that not all respondents selected every level of their education.



a48a. Identify adults that may be experiencing or at risk of family violence

q48b. Identify children and young people that may be experiencing or at risk of family violence

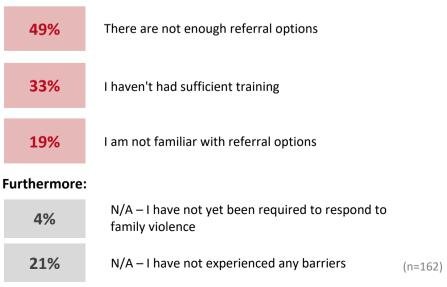
q48c. Identify individuals that may be perpetrating or at risk of perpetrating family violence

q48d. Respond appropriately to an individual disclosing, identified as experiencing, or at risk of family violence

q48e. Respond appropriately to children and young people disclosing, identified as experiencing, or at risk of family violence q48f. Respond appropriately to an individual's disclosure that they are perpetrating, or at risk of perpetrating family violence

Barriers to responding to FV

Top 3 barriers:



a50. As part of your work, what are the top 3 barriers for you in responding to family violence? (Multiple Response)

Housing and Homelessness

Summary results



Support

80%

feel that they have **enough support** in their role to respond to family violence if or when they identify it q49. Do you feel that you have enough support in your current role to respond to family violence if or when you identify it? (n=142)

Top 3 sources of additional support that would increase confidence in relation to:



q37. In relation to family violence response, how confident are you that you have had enough training and experience to perform your role(s) effectively?

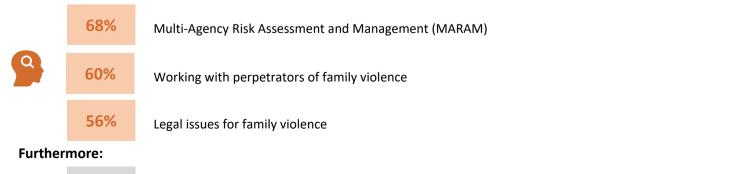
are **confident that they have had enough training and experience** in relation to **primary prevention of family violence** to perform their role effectively

q39. In relation to primary prevention of family violence, how confident are you that you have had enough training and experience to perform your role(s) effectively? (n=147-164)

Top 3 topics in which further training is desired:

24%

2%



did not wish to complete training in any of the listed topics

Housing and Homelessness

Summary results



Barriers to accessing training and development

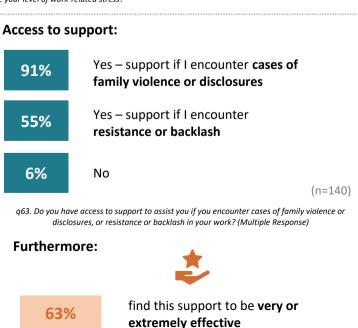
Top 3 barriers:

50%	Lack of time	
40%	Cost of study	
27%	Employer not able to support training and development	
Furthermore:		
10%	N/A – I have good access to training	
1%	N/A – I don't require access to such training	
5%	N/A – I have not experienced any barriers to such training	
0%	Not interested in further training as past experiences have been negative / not useful	(n=165)

q54. Overall, what are the main barriers for you in accessing further training and development in relation to family violence response or prevention? (Multiple Response)

Wealth and wellbeing 0% do not experience work-related stress; 69% experience low or moderate levels of work-related stress; and 31% experience high, very high or severe levels of work-related stress. (n=163) g56. On average, how would you rate your level of work-related stress?





q64. Overall, how effective is this support?