



Notes for interpreting results presented in this report

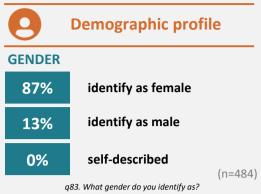
This report presents a summary of the 2019-20 Census findings for respondents who indicated that they held a role within Public Health Services (n=565), in the broader workforce that intersects with family violence in Victoria. The broader workforce is defined as those who are sometimes in contact with victim survivors or perpetrators of family violence and are required to deal with the impacts of family violence, despite this not being a significant focus of their role.

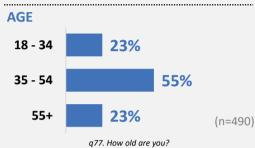
Results have been suppressed where the number of respondents is fewer than 10, and caution should be applied when interpreting results where the number of respondents is low. Care should also be taken with extrapolating results to the population. Results presented as percentages throughout the report may not add up to 100% (particularly where displayed in chart form) due to rounding, or where participants were able to select more than one response.

Although the survey was an attempted census of all people in the broader workforce, to aid the interpretation of results, the researchers have treated the survey responses as though they have been obtained from a random sample of the workforce. Accordingly, the data presented in this document can be interpreted as having up to a +/- 5% margin of error at the 95% level of statistical confidence.

Public Health Services

Summary results





YEARS OF EXPERIENCE IN CURRENT ROLE



q79. How many years experience do you have working in your current role?

TOTAL ANNUAL INCOME



q78. What is your total annual (individual) income (before tax)?

EDUCATION COMPLETED

8%	Year 11 or below
20%	Year 12
14%	Certificate I-IV
12%	Diploma or Advanced Diploma
55%	Bachelor's Degree
27%	Graduate Diploma / Certificate
32%	Postgraduate Degree
1%	PhD (n=492)

q81. Which of the following have you completed? (Multiple Response) Although respondents could select multiple options, the results suggest that not all respondents selected every level of their education.

0

Contact with victim survivors or perpetrators

24%

are in contact with individuals who are **experiencing or at risk of family violence**, at least weekly

q62a. Experiencing or at risk of family violence

(n=496)

15%

are in contact with individuals who are **perpetrating or at risk of perpetrating family violence**, at least weekly

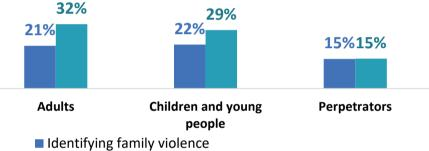
(n=488)

q62b. Perpetrating or at risk of perpetrating family violence



Confidence identifying / responding to FV

% Very or extremely confident



Responding to disclosures of family violence

(n=485-518)

 ${\it q48a. Identify\ adults\ that\ may\ be\ experiencing\ or\ at\ risk\ of\ family\ violence}$

q48b. Identify children and young people that may be experiencing or at risk of family violence

q48c. Identify individuals that may be perpetrating or at risk of perpetrating family violence

q48d. Respond appropriately to an individual disclosing, identified as experiencing, or at risk of family violence

q48e. Respond appropriately to children and young people disclosing, identified as experiencing, or at risk of family violence q48f. Respond appropriately to an individual's disclosure that they are perpetrating, or at risk of perpetrating family violence



Barriers to responding to FV

Top 3 barriers:

43%

I haven't had sufficient training

35%

I am not familiar with referral options

23%

I am not confident dealing with cultural or language barriers that may exist

Furthermore:

7%

N/A – I have not yet been required to respond to family violence

25%

N/A – I have not experienced any barriers

(n=523)

q50. As part of your work, what are the top 3 barriers for you in responding to family violence? (Multiple Response)

Public Health Services

Summary results



Support

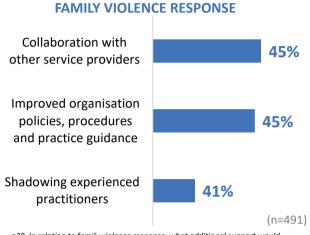
71%

feel that they have enough support in their role to respond to family violence if or when they identify it

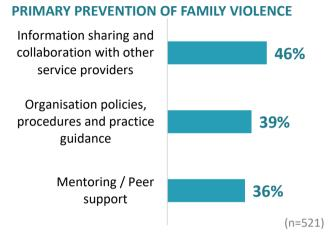
q49. Do you feel that you have enough support in your current role to respond to family violence if or when you identify it?

(n=427)

Top 3 sources of additional support that would increase confidence in relation to:



q38. In relation to family violence response, what additional support would increase your confidence in performing your role(s)? (Multiple Response)



q40.In relation to primary prevention of family violence, what additional support would increase your confidence in performing your role(s)? (Multiple Response)



Training



63%

understand that they are required to undertake family violence training as part of their role

q51. Are you required to undertake family violence training as a part of your role(s)?



67%

have completed training in at least one topic in relation to family violence prevention and response

q52. In relation to family violence prevention and response, which topics have you completed training in, and which topics would you like further training on? (Multiple Response)



18%

are **confident that they have had enough training and experience** in relation to **family violence response** to perform their role effectively

q37. In relation to family violence response, how confident are you that you have had enough training and experience to perform your role(s) effectively?



13%

are confident that they have had enough training and experience in relation to primary prevention of family violence to perform their role effectively

q39. In relation to primary prevention of family violence, how confident are you that you have had enough training and experience to perform your role(s) effectively?

(n=444-529)

Top 3 topics in which further training is desired:

60%

Multi-Agency Risk Assessment and Management (MARAM)



51%

Family violence safety planning

51%

Legal issues for family violence

Furthermore:

6%

did not wish to complete training in any of the listed topics

(n=370)

Public Health Services

Summary results



Barriers to accessing training and development

Top 3 barriers:

Lack of time 49%

36% Cost of study

33% Not aware of any training that exists

Furthermore:

N/A – I have good access to training 7%

N/A – I don't require access to such training 4%


3% N/A – I have not experienced any barriers to such training

<1% Not interested in further training as past experiences have been negative / not useful (n=500)

q54. Overall, what are the main barriers for you in accessing further training and development in relation to family violence response or prevention? (Multiple Response)



Health and wellbeing



do not experience work-related stress;

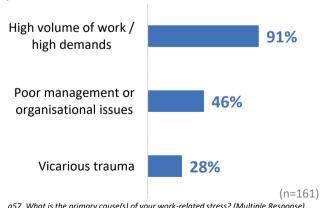
experience low or moderate levels of work-related stress; and

32% experience high, very high or severe levels of work-related stress.

(n=501)

q56. On average, how would you rate your level of work-related stress?

Top 3 causes of work-related stress:



q57. What is the primary cause(s) of your work-related stress? (Multiple Response)

10%

often / always experience resistance or backlash in undertaking their work

(n=499)

q61. In your role, how often do you experience resistance or backlash in undertaking your work?

Access to support:

Yes – support if I encounter cases of 91% family violence or disclosures

Yes - support if I encounter 52% resistance or backlash

6% No

(n=394)

q63. Do you have access to support to assist you if you encounter cases of family violence or disclosures, or resistance or backlash in your work? (Multiple Response)

Furthermore:



58%

find this support to be very or extremely effective

(n=314)

q64. Overall, how effective is this support?